Strategic Role Identification Of Agro-Science Technopark Management In Gorontalo Province

Wawan K. Tolinggi

Faculty of Agriculture Gorontalo State University Gorontalo Jendral Sudirman Street 6 Gorontalo wawan.tolinggi@ung.ac.id

Abstract: This study aims at determining strategic role groups related to the management of agro-science technopark site based on external conditions (opportunities and threats) and internal condition (strengths and weaknesses). Data were collected through observation and focus group discussion. Data analysis in this study employs SWOT analysis and Analytic Hierarchy Process (AHP). SWOT analysis uses internal and competitiveness factors to reveal that the strategic position of the management is within the first quadrant (Strengths-Opportunities strategy) with the coordinate points of 0.76 and 2.52. Paired comparative evaluation with AHP reveals that the global priority value from strategic role groups is: PS1 (0.419) local government's role, stakeholders, and institutional management; PS2 (0.239) research institutions' role, research and development; PS3 (0.210) community and business world's role; PS5 (0.136) regional condition and availability of raw materials' role; and PS4 (0.131) institutional role and marketing system.

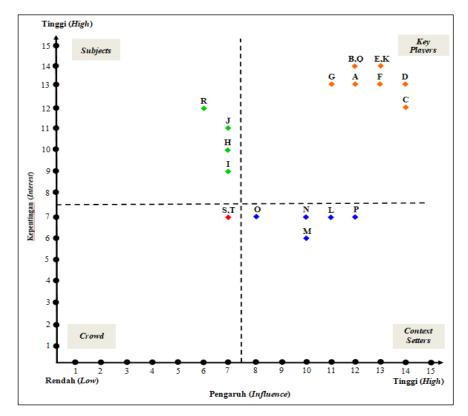
Keywords: Agro-Science Technopark, SWOT Analysis, AHP.

INTRODUCTION

Innovation is critical in economic growth and creation of competitiveness, thus, a helix concept, which is based on the idea that innovation is an interactive result that involves various actors that contribute based on their institutional function in the community is proposed (Praswati, 2017). Taking the Triple Helix (TH) concept that involves "government", "university", and "industry", which later grows into a quadruple helix with the addition of "social community" as one of the actors in the helix. The quintuple helix (QuiH), a further development, encompasses political system and natural environment as determinants in sustainable development and provide "manpower" and "natural capital" such as plants, animal variation, etc., (Carayannis and Campbell, 2012). It is expected that in the future industry will keep emerging and cooperation between industry and university in the development of research and innovation will become a necessity (Audretsch et al., 2006). One of the innovation spaces within the helix concept is the science and technopark, which is able to commercialize knowledge and provide service to develop entrepreneurial potential and ensure competitive advantages of a region, including, Gorontalo province. Thus, it becomes urgent to carry out a comprehensive study on the readiness of Gorontalo province in developing a science technopark as an area with economic development dimension as well as the center of knowledge and technology development that support the acceleration of innovation as well as a motor in the development of the region.

Tolinggi: Strategic Role Identification of Agro-Science Technopark Management...

Based on its economic growth structure, a potential science technopark to be developed in Gorontalo province should be focused on the development of Agro-Science Technopark site. This is supported by the gross regional domestic product of Gorontalo in the third semester of 2018, which are still dominated by the contribution of agriculture, forestry, fisheries sectors by 39.92%, and highest economic growth rate is 2.46% (Gorontalo Province Central Bureau of Statistics, 2018). To support this effort, several studies on the potential Agro-Science Technopark sites recommended location potential, potential commodity, and potential type of agro-industry that are appropriate to be developed in the Agro-Science Technopark site in Gorontalo province (Tolinggi et al., 2018). Further, a study to formulate the management of the Agro-Science Technopark site is carried out, which initiated by stakeholder analysis as a process to identify individuals, groups, and organizations that are influenced or can influence environment and future generations as well as prioritizing individuals and groups involved (within the decisionmaking process (Reed et al, 2009). The result of this study by (Tolinggi et al., 2018) has managed to classify 20 stakeholders involved within the study into three categories, which was based on the stakeholders' identification concept by (Grimble, 1998), which has been modified and used by (Mulyaningrum, 2013), those are : Primary Stakeholder, Key Stakeholder, and Secondary Stakeholder. In addition, the study has also managed to classify those twenty stakeholders into four groups based on the interest level and influence level criteria in the management of the plan to establish Agro-Science Technopark site in Gorontalo province (Figure 1), these groups are dominated by key players classification by 9 stakeholders (45%) from the total stakeholders involved, context setter classification by five stakeholders (25%), subject classification by four stakeholders (20%), and crowd classification by two stakeholders (1%).



Jurnal Manajemen/Volume XXIII, No. 01 February 2019: 117-134 DOI: http://dx.doi.org/10.24912/jm.v23i1.448

Figure 1. Influence-Interest Matrix of Stakeholders in Management of Agro-Science Technopark Site Plan in Gorontalo Province (Tolinggi *et al.*, 2018)

Based on the result of stakeholders analysis in that study, it becomes necessary to determine the strategic position of those stakeholders in order to identify strategic role groups in relation to the management of Agro-Science Technopark site based on the external condition (opportunities and threats) and internal conditions (strengths and weaknesses). Observation on the internal and external condition are analyzed using the SWOT (strengths, weaknesses, opportunities, and threats) matrix, and is based on the logic to maximize strengths and opportunities and minimize weaknesses and threats (Rangkuti, 2015) to obtain best strategic alternatives, which in its implementation, decision is made to prioritize the strategies with high priority score using the *Analytical Hierarchy Process* (AHP) method.

THEORETICAL REVIEW

Science Techno Park. International Association of Science Park / IASP defines science technopark as an organization managed by professionals with the main objective of increasing the economic growth and strengthen the role of science and technology in economic development by promoting innovation culture and competitiveness of the related business, and knowledge-based institutions (Ministry of Technology Research and Higher Education, 2015). Hierarchically, development of Science and Technology Park is directly under the president's control, where the development of National Science and Techno Park, then becomes the umbrella for development of science park in provincial level and a number of technopark in regencies/municipalities level. Science technopark aims at stimulating and managing the knowledge and technology flow in university, research and development institutions and industry in its area; facilitate establishment and development of innovation-based companies through business incubation and spinoff process, and provide services to increase other value-added, through the provision of space and high quality supporting facilities. Based on the outline of the science technopark development model, there are three units in its development process namely: business incubation, technology development unit, and technical service unit; where for each process unit supporting facilities and services are provided for users, and different outputs for each process units (Ministry of National Development Planning: National Development Planning Agency, 2015).

The success in development of science park or technopark, from Stanford research park that becomes the incubator for the growth of Silicon Valley, Science Park in Japan which is able to contribute to the added value for technology-based industries (Fukugawa, 2006), *Techno Park* in Malaysia, which focused on collaborative research and development in automotive, biotechnology, and electronics (Rasiah and Govindaraju, 2009), up to Korea who has succeeded in mapping the innovation cluster based on the established science park (Deog-Seong and Yoem, 2012). On the other hand, the establishment of Science Park and Techno Park are signified by the establishment of Bandung *High Tech Valley* (BHTV) in 2006, established by Institut Teknologi Bandung (ITB), which focused on startup business in the technology field. Later, Solo *Techno Park* is established, where its development zone consists of IT and research zone, training, a business incubator, industry and trade, and several other science parks and technoparks

that are being pioneered in the regions, both at provincial and regencies/municipalities level.

SWOT Analysis. A SWOT analysis is the systematic identification of various factors to formulate the company's strategy. This analysis is based on logic to maximize strengths and opportunities while at the same time try to minimize weaknesses and threats. The strategic decision-making process is always related to attainment of vision, mission, objectives, strategy and company's policy. Therefore, strategic planners should analyze current strategic factors of the company (strengths, weaknesses, opportunities, and threats) (Rangkuti, 2009). Meanwhile, SWOT analysis according to (Kotler, 2009) is overall evaluation toward strengths, weaknesses, opportunities, and threats is one of the popular instruments to analyze the internal and external environments of the company. This analysis is based on the assumption that effective strategy will minimize weaknesses and threats. When it is accurately implemented, this simple assumption will have large impact on the success of the designed strategy.

SWOT analysis serves to collect information from situational analysis and separate into internal problems (strengths and weaknesses) and main external problems (opportunities and threats). A SWOT analysis will describe whether the information will be helpful to assist the company in achieving its objectives or indicates that there is an obstacle that should be faced or mitigated to obtain the desired result (Ferrel and Harline, 2005).

Analytic Hierarchy Process (AHP). The multi-criteria decision-making process, Analytic Hierarchy Process (AHP), is a method that has been known and accepted to provide answer toward various decision-making and provides alternatives (Kazibudzki, 2013). This AHP method is developed by Thomas L. Saaty, a mathematician, as a framework to make an effective decision on complex problems by simplifying and accelerating the decision making the process of this problem through the various arrangements of variables in a hierarchical model. It provides numeric value in subjective development on the importance of each division of the variables group and synthesized various considerations to determine how dependent variable, and which dependent variables which have highest priority score and take action to influence the result in this situation (Saaty, 2008).

METHODOLOGY

Data in this study consist of primary and secondary data. Primary data are collected through observation and interview with selected respondents using purposive sampling method in Focus Group Discussion. Meanwhile, secondary data are collected from the literature review and desk study related to management of Agro-Science Technopark site. The data analysis tool is SWOT-AHP (*Strength Weakness Opportunities Threats – Analytical Hierarchy Process*) with the following stages: (1) conducting SWOT analysis to define internal and external factors, both qualitatively and quantitatively which produces the SWOT matrix on Strategic Position Mapping of the Agro-Science Technopark Site management and the quadrant position to determine type of strategies that will be used in the management of the Agro-Science Technopark site in Gorontalo

province; (2) describing the hierarchically structure of the strategy and the strategic role of SWOT-AHP analysis; (3) developing paired comparison method of each hierarchy, using Saaty scoring scale; and (4) determining the global strategic position of the stakeholders, their ranks and priorities.

The Results Of Statistical Test. Management of the Agro-Science Technopark site in Gorontalo province based on SWOT-AHP analysis refers to the stages developed by (Kangas *et al.*, 2001).

1. SWOT Analysis. A SWOT analysis is started by defining its objective that is to develop a strategy in the management of Agro-Science Technopark site in Gorontalo province. Based on this objective, identification of internal and external factors which suitable to the management principles of Agro-Science Technopark site, through observation and interview with key respondents. Those internal and external factors then classified into six aspects (Table 1), namely: (1) natural resource and geographic environment aspect; (2) human resource aspect; (3) business activities and socio-economic aspect; (4) science and technology and innovation aspect; (5) government and stakeholders support; and (6) institutional aspect.

 Table 1. Internal and External Factors of the Management of Agro-Science Technopark

 Site

Internal And External Factors	S	W	0	Т
	5	••	0	
A. Natural Resource And Geographic Environment Aspect	1			
1 The Location Of Agro-Science Technopark Site: Strategic	N			
2 Road Infrastructure And Transportation Facilities: Sufficient	N			
3 Availability Of Area And Prominent Raw Materials: Sufficient	\mathcal{N}		I	
4 Marketing Area And Network: Sufficiently Broad	1		N	
5 Access Toward Resources And Raw Materials: Sufficiently	\mathcal{N}			
Broad				
B. Aspek Sumber Daya Manusia		,		
1 Community's Level Of Education And Skill In Utilizing				
Commodity-Based Technology: Low		,		
2 Level Of Income And Welfare Of The Community Surrounding		\checkmark		
The Agro-Science Technopark Area: Low	,			
3 Managerial And Professional Ability Of The Workers: Available				
4 Community And Business World's Motivation In Agribusiness: Available				
C. Business And Socio-Economic Aspect				
1 Working Capital: Limited				
2 Prominent Commodity-Based Business: Traditional				
3 Marketing Institution And Channel: Yet Optimized		\checkmark		
4 Regional Economic Endowment For Regional Development:				
Uneven				
5 Market Demand For The Processed Product: High				
6 Production Continuity: Low				
7 Market Growth And Global Competition: High				
1 0				

	Internal And External Factors	S	W	0	Т
D.	Science And Technology And Innovation Aspect				
1	A Skill Training System That Encourages The Community To Establish New Business: Less Available		\checkmark		
2	Products' Processing Based On Prominent Commodities: Less Innovative And Less Variative		\checkmark		
3	Diversification Potentials For The Prominent Commodities Products: Plentiful			\checkmark	
4 E.	It Development For Online Marketing: Opportunities Are Open Government And Stakeholders Support Aspect			\checkmark	
1	Regulation And Policy Support From The Government: Available	\checkmark			
2	Local Government Readiness In The Implementation Of Programs Related To Agro-Science Technopark Site: In Place	\checkmark			
3	Support From Stakeholders For Integrative And Sustainable Management Of The Agro-Science Technopark Site: Available			\checkmark	
F.	Institutional Aspect				
1 2	Financial Institutions (Cooperatives And Banks): Available Support From Research Development And Institution In			$\sqrt[]{}$	
3	Conducting Market Research Or Product Innovation: Available Support From Educational And Training Institutions To Increase Entrepreneurship Skills: Available				
4	Structure And Institutional Working Mechanism In Site Management: In Place	\checkmark			
No	tes: $S = Strengths$, $W = Weaknesses$, $O = Opportunities$, $T = Th$	reats			

Notes: S = Strengths, W = Weaknesses, O = Opportunities, T = ThreatsSource : (Data processed by the researcher, 2018)

Based on the identifications of SWOT factors above, a SWOT matrix is developed using two approaches, quantitative and qualitative approaches. A qualitative approach is made to identify alternative strategy as the result of strategy formulation based on the conversion of internal and external factors, whereas, quantitative approach is made to map the position of Agro-Science Technopark site management based on the analysis of each strategic factors' characteristics.

a. Qualitative Approach

In the SWOT matrix, there are eight boxes. Two most top boxes are for the external environment which consists of opportunities and threats in the management of Agro-Science Technopark site, whereas two boxes in the left are internal factors, strengths, and weaknesses in the management of Agro-Science Technopark site. Meanwhile, the other four boxes are strategic issues from internal and external factors on Agro-Science Technopark site management in Gorontalo province, which consists of SO strategies (strengths-opportunities); strategies to optimize strengths by utilizing opportunities and WO Strategies (weaknesses-opportunities); strategies to minimize weaknesses by utilizing opportunities, and WT (weaknesses-threats) that is strategy to minimize weakness and avoiding threats.

EXTERNAL FACTORS				
		Strengths	_	Weakness
	S 1	Agro-Science	W1	Community's Level Of
	S 2	Technopark Site:		Education And Skill In
	52	Strategic		Utilizing Commodity-
		Road Infrastructure And		Based Technology:
	S 3		W2	Low
	35	Transportation Facilities: Sufficient	VV Z	
				Level Of Income And
	G 4	Availability Of Area		Welfare Of The
	S4	And Prominent Raw		Community
		Materials: Sufficient	W3	Surrounding The Agro-
	S5	Marketing Area And	W4	Science Technopark
		Network: Sufficiently		Area: Low
		Broad	W5	Working Capital:
	S 6	Managerial And		Limited
		Professional Ability Of	W6	Prominent Commodity-
		The Workers: Available	W7	Based Business:
	S 7	Community And		Traditional Marketing
INTERNAL FACTOR	27	Business World's		Institution And
		Motivation In		Channel: Yet
	S 8	Agribusiness: Available	W8	Optimized
	50		** 0	Production Continuity:
		Regulation And Policy		-
		Support From The		Low
	~ ~	Government: Available		A Skill Training
	S9	Local Government		System That
		Readiness In The		Encourages The
		Implementation Of		Community To
		Programs Related To		Establish New
		Agro-Science		Business: Less
		Technopark Site: In		Available
		Place Structure And		Products' Processing
		Institutional Working		Based On Prominent
		Mechanism In Site		Commodities: Less
		Management: In Place		Innovative And Less
		Wanagement. In Place		Variative Valid Less
Opportunities		SO Strategies		WO Strategies
Ol Marketing Area And	SO1	Utilizes Support From	WO1	Optimizes Marketing
Network: Sufficiently	501			Channel And
•				
O2 Broad Market Demand		Training Institutions		J
For The Processed		And Research And		Utilizing Openly Wide
O3 Product: High		Development Agencies		Marketing Network To
Diversification		To Increase Community		Meet The Market
Potentials For The	_	And Business World		Demand, Which
O4 Prominent	SO2	Motivation In		Supported By
Commodities Products:		Agribusiness (S6, O6,		Opportunities For IT
Plentiful		O7)	WO2	Development For
O5 IT Development For		Utilizes The		Online Marketing
Online Marketing:		Availability Of Land		System (W5, O1, O2,

Table 2. SWOT Matrix for Formulation of Strategy to Manage Agro-Science Technopark

 Site

Jurnal Manajemen/Volume XXIII, No. 01 February 2019: 117-134 DOI: <u>http://dx.doi.org/10.24912/jm.v23i1.448</u>

Tolinggi: Strategic Role Identification of Agro-Science Technopark Management...

	Opportunities Are		And Important Raw		04)
	Open		Materials To Fulfill The		Utilizes Support From
	Support From	SO3	Market Demand And		Research And
06	Stakeholders For		Increase Diversification		Development
	Integrative And		Of Products Made From		Institutions To Increase
	Sustainable		A Prominent	WO3	The Community's
	Management Of The		Commodity (S3, O2,		Education And Skill In
	Agro-Science		03)		The Utilization Of
07	Technopark Site:		Increase Stakeholders'		Resources And
	Available		Support In The		Prominent Commodity-
	Support From Research		Management Of Agro-		Based Technology (06,
	Development And		Science Technopark		W1)
08	Institution In		Site And The Readiness	WO4	Utilizes Support From
	Conducting Market		Of Local Government In		Education And
	Research Or Product		The Implementation Of		Training Institutions To
	Innovation: Available	SO4	Programs Related To		Obtain Skill Training
	Support From	501	The Site Management		That Supports The
	Educational And		To Strengthen The		Community In The
	Training Institutions To		Structure, And		Establishment Of New
	Increase		Institutional Mechanism	WO5	Modern Businesses
	Entrepreneurship		Of The Site		(07, W4, W7)
	Skills: Available		Management, And		Utilizes The
	Financial Institutions	SO5	Managerial Ability And		Availability Of
		305	Workers'		Financial Institutions In
	(Cooperatives And Deplo): Available				
	Banks): Available		Professionalism (O5,		Overcoming The Droblem Delated To
			S5, S8, S10)		Problem Related To
					Limited Agribusiness
			Utilizes Strategic		Working Capital To
			Location, Road		Increase Income And
			Infrastructure, And		Welfare (08 , W2 , W3)
			Sufficient		Increase Stakeholder
			Transportation, And		Support In The
			Access Toward		Utilization Of
			Resources Or Raw		Diversification
			Materials To Broaden		Potentials For
			And Increase Marketing		Prominent Commodity
			Network And Area (S1,		Products To Increase A
			S2, S4, O1)		More Innovative And
			Utilizes Regulation And		Varied Product (O3,
			Institutional Support		O5, W8)
			From The Local		
			Government, Financial		
			Institution, And IT		
			Development Potential		
			To Broaden Online		
			Marketing (S7, S9, O4,		
			O8)		
Thr	eats		ST Strategies		WT Strategies
T1	Regional Economic	ST1	Utilizes Strategic	WT1	Increase The Level Of
	Endowment For		Location, Road		Education And Skill Of

Jurnal Manajemen/Volume XXIII, No. 01 February 2019: 117-134 DOI: <u>http://dx.doi.org/10.24912/jm.v23i1.448</u>

	Regional Development:		Infrastructure And		The Community In
T2	Uneven Market Growth		Available		Utilizing Commodity-
	And Global		Transportation,		Based Resources And
	Competition: High		Availability, And		Technology And
			Access Toward Raw		Ability In Processing
			Materials Of The		The Products And
			Prominent Commodity		Production Continuity
		ST2	To Solve Uneven		To Solve The High
			Economic Endowment		Market Growth And
			Of The Region (S1, S2,	WT2	Demanding Global
			S3, S4, T1)		Competition (W1, W8,
					W6, T2)
			Increase Local		Optimizes Marketing
			Government Readiness		Channel And
			In The Implementation		Institutions To Solve
			Of Programs Related To		The Limited Working
		ST3	Agro-Science	WT3	Capital Issue As An
			Technopark Site		Effort To Increase
			Management Which		Regional Economic
			Supported By The		Endowment In Site
			Availability Of		Development (W3,
			Regulation And Policy		W5, T1)
			To Solve High Market		Optimizes Skill
			Growth And		Training System Which
			Demanding Global		Encourages The
			Competition (S7, S8,		Community To
			T2)		Establish A New
			Increases Community		Business, With More
			Motivation And		Modern Commodity-
			Business World In		Based Business To
			Agribusiness, And		Increase Community's
			Strengthening The		Income And Welfare
			Structure And		As The Answer For
			Institutional Mechanism		Rapid Market Growth
			Of The Site		And High Global
			Management Which		Competition Issues
			Supported By The		(W7, W2, W4, T2)
			Managerial Ability And		(***, ***, ***, 14)
			Workers'		
			Professionalism To		
			And Global		
			Competition Issues (S5 ,		
~			S6, S9, T1)		

Source : (Data processed by the researcher, 2018)

Formulation of various alternative strategies in Table 2 produces 16 alternatives, where SO strategies and WO strategies produce every five alternatives, every three alternatives are produced by ST strategies and WT strategies.

b. Quantitative Approach

Data on analysis of internal and external factor are quantitatively changed through calculation which preceded by scoring and rating for each factor by expert respondents, which in this study are stakeholders identified through stakeholder analysis method which classified into four groups: *Key Player, Context Setters, Subjects*, and *Crowd* (Tolinggi *et al.*, 2018). Data collection for scoring are taken through focus group discussion method (FGD) using closed-ended questions with answer scale and intensity from highest to lowest (Likert scale), in which, the score recapitulation of all respondents are given in each question. The result of this value, rating, and score for each SWOT factor is presented in Table 3 and 4.

	INTERNAL FACTORS	VALUE	RATING	SCOF
1	Agro-Science Technopark Site : Strategic	0.06	3.25	0.19
2	Road infrastructure and transportation facilities: Sufficient	0.06	3	0.18
3	Availability of area and prominent raw materials: Sufficient	0.05	4	0.20
4	Marketing area and network: sufficiently broad	0.07	2.75	0.18
5	Managerial and professional ability of the workers: available	0.05	3	0.16
6	Community and business world's motivation in agribusiness: Available	0.06	3.75	0.23
7	Regulation and policy support from the government: available	0.06	3.25	0.20
8	Local government readiness in implementation of programs related to Agro-Science Technopark site: in place	0.07	3.75	0.24
9	Structure and institutional working mechanism in site management: in place	0.05	3	0.15
	Total Strength Factors	0.52		1.58
1	Community's level of education and skill in utilizing commodity-based technology: low	0.07	1.75	0.11
2	Level of income and welfare of the community surrounding the Agro-Science Technopark area: Low	0.05	2	0.11
3	Working capital: limited	0.05	1.75	0.09
4	Prominent commodity-based business: Traditional	0.06	1.75	0.11
5	Marketing institution and channel: yet optimized	0.06	2	0.12
6	Production continuity: Low	0.06	1.5	0.09
7	A skill training system that encourages the community to establish new business: less available	0.07	1.5	0.10
8	Products' processing based on prominent commodities: less innovative and less variative	0.06	1.5	0.09
	Total Weakness Factor	0.48		0.82
	TOTAL INTERNAL FACTOR	1.00		2.39

Table 3. Value, Rating, and Score for Internal SWOT Factors in the Management of Agro-Science Technopark Site in Gorontalo province

Source : (Data processed by the researcher, 2018)

NOTE: Rating Value 4 = Major Strength, 3 = Minor Strength, 2 = Minor Weakness, 1 = Major Weakness

 Table 4. Value, Rating, and Score of External Factors for SWOT of Agro-Science

 Technopark Site Management in Gorontalo Province

		****	D A D N I G	GGODE
	EXTERNAL FACTORS	VALUE	RATING	SCORE
1	Marketing area and network: sufficiently broad	0.12	4	0.48
2	Market demand for the processed product: high	0.11	3.75	0.42
3	Diversification potentials for the prominent commodities products: plentiful	0.12	3	0.36
4	IT development for online marketing: opportunities are open	0.10	3.5	0.37
5	Support from stakeholders for integrative and sustainable management of the Agro-Science Technopark site: available	0.12	4	0.48
6	Support from research development and institution in conducting market research or product innovation: available	0.10	3.75	0.39
7	Support from educational and training institutions to increase entrepreneurship skills: available	0.11	4	0.45
8	Financial institutions (cooperatives and banks): available	0.06	3.25	0.19
	Total Opportunity Factors	0.79		2.94
1	Regional economic endowment for regional development: Uneven	0.10	2	0.21
2	Market growth and global competition: High	0.10	2	0.21
	Total Weakness Factors	0.21		0.42
	TOTAL EXTERNAL FACTORS	1.00		3.36
	(Data meansaid by the researcher 2018)			

Source : (Data processed by the researcher, 2018)

NOTE: Rating Value 4 = Major Strength, 3 = Minor Strength, 2 = Minor Weakness, 1 = Major Weakness

Following obtainment of this result of value, rating, and score of internal and external factors of SWOT (Table 3 and 4), then calculation of *Strength Posture* and *Competitive Posture* to determine the coordinates from the quadrant, which showed the strategic position of Management of the Agro-Science Technopark site in Gorontalo province with the following formula:

Strength Posture	= <i>Strengths</i> + (- <i>Weaknesses</i>)	= 1.58 + (-0.82) = 0.76
Competitive Posture	= Opportunities + (- Threats)	= 2.94 + (-0.42) = 2.52

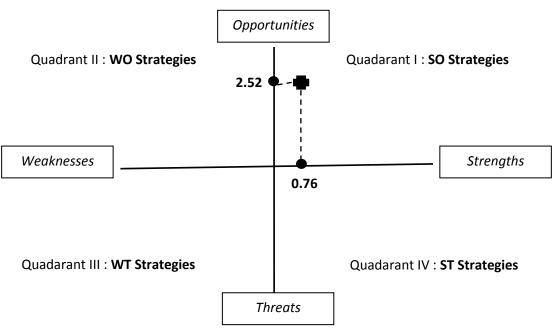


Figure 2. SWOT Matrix Strategic Position Mapping of Agro-Science Technopark Site Management

The coordinate points (0.76, 2.52) in Figure 2 shows that the strategic position of Agro-Science Technopark site management is within Quadrant I (SO Strategy), that is a strategy to optimize strengths to utilize opportunities. The strategies to be optimized to utilize opportunities are:

- SO1. Utilizes support from educational and training institutions and research and development agencies to increase community and business world motivation in agribusiness (S6, O6, and O7)
- SO2. Utilizes the availability of land and important raw materials to fulfill the market demand and increase diversification of products made from a prominent commodity (S3, O2, O3)
- SO3. Increase stakeholders' support in the management of Agro-Science Technopark site and the readiness of local government in the implementation of programs related to the site management to strengthen the structure, and institutional mechanism of the site management, and managerial ability and workers' professionalism (O5, S5, S8, and S10)
- SO4. Utilizes strategic location, road infrastructure, and sufficient transportation, and access toward resources or raw materials to broaden and increase marketing network and area (S1, S2, S4, O1)
- SO5. Utilizes regulation and institutional support from the local government, financial institution, and IT development potential to broaden online marketing (S7, S9, O4, O8)
- 2. Description of Strategic Hierarchy Structure and Strategic Role of SWOT-AHP Analysis. Based on a number of alternatives provided by the SO strategies, it becomes important to determine priority strategy and strategic roles which can be selected to clarify direction in the implementation of the decision-making process. The strategic

roles agreed by key respondents in this study are presented in Table 5.

Table 5. Strategic Role of Agro-Science Technopark Site Management in Gorontalo

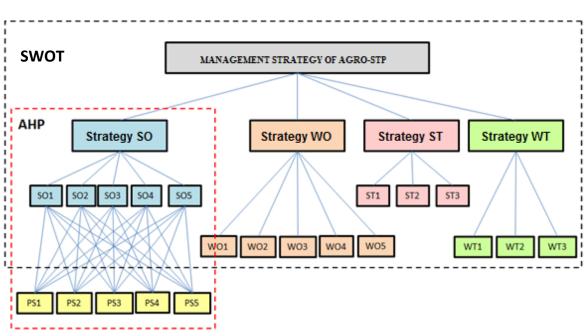
 Province

Code	Role	Notes
PS1	Role of local	Optimizes the role of local government and support from
	government, related stakeholder, and management institutions	related stakeholder to increase managerial capacity and structural strengthening and institutional working mechanism of the site management to support the
PS2	Role of Educational, Research and Development Institutions	establishment of the competitive site Optimizes the role of education, research, and development institution for diversification of a more innovative and variative processed products from prominent commodity
PS3	Role of community and business world	Optimizes capacity (knowledge and skill) of the community and agribusiness actor through prominent commodity-based agribusiness to increase their income and welfare
PS4	Role of marketing institution and system	Optimizes the channel, institution, and marketing system to broaden the network and marketing access to innovative products produced within the site.
PS5	Role of area condition and availability of raw materials	Optimizes the area condition with strategic location, road infrastructure and sufficient transportation, and availability of access and raw material for the uneven economic endowment of the region

Notes: PS= Strategic Role

Source : (Data processed by the researcher, 2018)

All five alternatives within SO strategies then mapped into five strategic roles to obtain priority strategy through the Analytical Hierarchy Process (AHP) technique as seen in Figure 3.



Tolinggi: Strategic Role Identification of Agro-Science Technopark Management...

Figure 3. Hierarchy Structure of SWOT-AHP for Strategic Management of Agro-Science Technopark Site

Hierarchy structure of SWOT-AHP for Strategic Management of Agro-Science Technopark site which has been mapped in Figure 3 showed that the highest hierarchy is the objective or focus of the problem, the second hierarchy is the group of SWOT strategies which consists of four groups, namely: So strategies, WO strategies, ST strategies, and WT strategies. The third hierarchy discuses a number of strategies from each group of strategies, and the lowest hierarchy is the role of strategies to the selected SO strategies as priority strategy based on value, rating, and score calculation of internal and external factors which later produced coordinate points within the first quadrant (SO Strategy).

3. Paired comparison matrix in each level of the hierarchy. This paired comparison matrix is developed based on perception or opinion of the respondents by comparing several options or criteria. The markers are expert respondents who are also stakeholders identified through stakeholder analysis and classified into four groups: key player, context setters, subjects, and crowds (Tolinggi *et al.*, 2018). Data collection for this paired comparison matrix in each hierarchy which included into the AHP scheme (Figure 3), were taken using the Focus Group Discussion Method (FGD). The value used to measure the importance of two compared criteria is Saaty scale from 1 to 9, and reflects the expression of assessment of an expert in two criteria level of interest (Table 6).

Nilai	Paired Comparison
1	Both criteria are equally important
3	The first criterion is more important than the other
5	First criteria are most important than the other
7	First criteria are clearly more important from the other
9	First criteria are definitely more important than the other

 Table 6. Saaty Assessment Scale

Jurnal Manajemen/Volume XXIII, No. 01 February 2019: 117-134 DOI: http://dx.doi.org/10.24912/jm.v23i1.448

Tolinggi: Strategic Role Identification of Agro-Science Technopark Management...

_	2,4,6,8	A value between the two if there are doubts	
(80	Santu	2008)	

(Source, Saaty, 2008)

Below is the result of assessment for paired comparison matrix between strategies in SO strategies group (Table 7).

	SO1	SO2	SO3	SO4	SO5
SO1	1	3	5	7	7
SO2	0.33	1	3	5	5
SO3	0.20	0.33	1	1	1
SO4	0.14	0.20	0.33	1	7
SO5	0.14	0.20	0.20	0.33	1
Total	1.82	4.73	9.53	14.33	21.00

 Table 7. Paired comparison matrix between strategies in SO strategies group

Source : (Data processed by the researcher, 2018)

Evaluation of paired comparison matrix is manually calculated using the Ms. Excel application, by adding the value of each column. This value is to divide the value of each compared strategy within the SO group hence the *eigenvector* as the value of priority value in that group is obtained (Table 8).

Table 8. Paired compariso	n matrix evaluation between	n strategy in SO strategy group

	SO1	SO2	SO3	SO4	SO5	Priority
SO1	0.55	0.63	0.52	0.49	0.33	0.506
SO2	0.18	0.21	0.31	0.35	0.24	0.259
SO3	0.11	0.07	0.10	0.07	0.05	0.081
SO4	0.08	0.04	0.03	0.07	0.33	0.112
SO5	0.08	0.04	0.02	0.02	0.05	0.043
Total	1.00	1.00	1.00	1.00	1.00	1.00

Source : (Data processed by the researcher, 2018)

The result of assessment toward decision-making has been checked its value of consistency ratio, where if the value of CR < 10% (CR < 0.1) then the assessment is considered consistent.

The value of CR for consistency between strategy assessments within the SO strategy is obtained through the following steps:

Weighted sum vector for each obtained eigenvector value is calculated {1,3,5,7,7} * 0.51 + {0.33,1,3,5,5} * 0.26 + {0.20,0,33,1,1,1} * 0.08 + {0.14,0.20,0.33,1,1} * 0.11 + {0.14,0.20,0.20,0.33,1} * 0.04 = {2.77,1.44, 0.42,0.56,0.22}
Consistency Vector and Lambda Values

- Consistency vector and Lambda Values ((2.77/0.51) + (1.44/0.26) + (0.42/0.08) + (0.56/0.11) + (0.22/0.04)) / 5 = 5.29
- Consistency Index (CI) CI = (Lambda - n) / (n - 1) = (5.29 - 5) / (5 - 1) = 0.07

- Consistency Ratio (CR) CR = CI / RI = 0.07 / 1.12 = 0.07The RI value list based on matrix:

2	3	4	5	6	7	8	9	10	Androon
0	0.58	0.9	1.12	1.24	1.32	1.41	1.45	1.49	And so on

The value of CR for consistency assessment between strategies within the SO strategy group is **0.07** which means that the assessment is consistent. Hence, it can be further used to calculate a paired comparison matrix and consistency test for each strategic role (PS).

4. Determine the Strategic Priority. The summary of the evaluation result of the paired comparison is the final global priority of Strategic Role group and their ranks and priority order as presented in Table 9 below.

Local SO	SO1	SO2	SO3	SO4	SO5	Global	DC
priority	0.506	0.259	0.081	0.112	0.043	PS	PS Priority
SO Rank	1	2	4	3	5	Priority	Thomy
PS1	0.548	0.233	0.375	0.301	0.406	0.419	1
PS2	0.198	0.233	0.400	0.351	0.175	0.239	2
PS3	0.173	0.300	0.106	0.253	0.192	0.210	3
PS4	0.081	0.233	0.119	0.095	0.227	0.131	5
PS5	0.122	0.178	0.159	0.119	0.052	0.136	4

Source : (Data processed by the researcher, 2018)

DISCUSSION

Based on the result of strategy evaluation, it is obtained that the highest local priority from SO strategy group in order are: SO1 (0.506) that is utilizing the support from education and training institution, and research and development institution to increase community and business owners motivation in agribusiness. SO2 (0.259) utilizes the availability of land and important raw materials to fulfill the market demand and increase diversification of products made from the prominent commodity. SO4 (0.112) utilizes strategic location, road infrastructure, and sufficient transportation, and access toward resources or raw materials to broaden and increase marketing network and area. SO3 (0.081) increases stakeholders' support in the management of Agro-Science Technopark site and the readiness of local government in the implementation of programs related to the site management, and managerial ability and workers' professionalism. SO5 (0.043) utilizes regulation and institutional support from the local government, financial institution, and IT development potential to broaden online marketing.

Meanwhile, global priority with the highest score from the Strategic Role group in order are: PS1 (0.419) role of local government, related stakeholder, and management

institutions; PS2 (0.239) role of Educational, Research and Development Institutions; PS3 (0.210) Role of community and business world; PS5 (0.136) role of area condition and availability of raw materials; and PS4 (0.131) role of marketing system and institution

CONCLUSION

Based on this research, it can be concluded that: (1) The strategic position of Agro-Science Technopark site in Gorontalo province is within the first quadrant (SO Strategy) with the coordinates of 0.76 and 2.52. (2) Global priority with the highest value from the strategic role group respectively are: PS1 (0.419) local government role, related stakeholders, and institutional management; PS2 (0.239) the role of educational institution, research and development; PS3 (0.210) the role of community and business world; PS5 (0.136) the role of regional condition and availability of raw material; and PS4 (0.131) the role of institution and marketing system.

The implication of this study for the management of Agro-Science Technopark site is: (1) The readiness of local government such as infrastructure support, regulation, and programs related to the site management; (2) The increase of support from research and development institution in developing research and technology transfer activities that have the potential to adopt, adapt and increase the competitiveness of the site; (3) The support from the business world in increasing the entrepreneurship capacity of the site community; (4) The increase in the motivation of within the site community to do featured commodity processing.

This study has some of its limitations, therefore, several things are recommended for future research, such as a more comprehensive study on the form and pattern of activities of each stakeholders, as an implementation of each strategic role that have been identified in this study, as well as linkage to the recommendation on local potential, commodity, and types of agro-industry, as recommended in previous study, which is also an integrated part of this study.

REFERENCES

- Audretsch, D. B., Keilbach, M.C., and Lehmann, E.E. (2006). *Entrepreneurship and Economic Growth*. Oxford University Press, New York.
- Carayannis, E.G. and Campbell D.F.J. (2012). Mode 3 Knowledge Production 1 in Quadruple Helix Innovation Systems. 21st-Century Democracy, Innovation, and Entrepreneurship for Development. SpringerBriefs in Business, New York.
- Deog-Seong, O., and Yoem, I. (2012). Deaedeok Innopolis in Korea: From Science Park to Innovation Cluster. Best Practice of Science. Technology Parks. World Technopolis Association, 1: 141-145.
- Ferrel, O.C., and Harline, D. (2005). *Marketing Strategy*. South Western: Thomson Corporation.
- Fukugawa, N. (2006). Science Park in Japan and their value-add contributions to new technology-based firms. *International Journal of Industrial Organizations*, 24(2): 281-400.
- Gorontalo Province Central Bureau of Statistics 2018. Official News Statistics: Gorontalo Economic Growth Quarter III-2018 No. 63/11/75 / Th.XII, 5 November 2018.

- Grimble, R. (1998). Stakeholder methodologies in natural resource management. Chatam, UK : Natural Resource Institute.
- Kangas, J., Psonen, M., Kurtilla, M., and Kajanus, M. (2001). A'WOT ; Integrating The AHP With SWOT Analysis. Proceedings : 6th ISAHP, August 2-4, Berne Switzerland : 189-198.
- Kotler, P. (2009). Marketing Management, 13th Edition. Erlangga, Jakarta.
- Kazibudzki, P.T. (2013). On Some Discoveries in the Field of Scientific Methods for Management within the Concept of Analytic Hierarchy Process. International Journal of Business and Management, 8(8): 22-30.
- Ministry of National Development Planning : National Development Planning Agency. (2015). Science Park Planning and Technology Parks 2015-2019.
- Ministry of Technology Research and Higher Education (2015). Guidelines for the Development and Development of Science and Technology Parks.
- Mulyaningrum. (2013). Review of critical timber legality policies in community forests (cases in Central Lampung Regency, Lampung Province, South Konawe, Southeast Sulawesi Province, Buleleng, Bali Province, and Kulonprogo, Yogyakarta Special Province). Dissertation. Bogor Agricultural Institute.
- Nurfatriani, F., Darusman, D., Nurrochmat, D. R., dan Yustika, A.E. (2015). Stakeholder Analysis in the Transformation of Green Fiscal Policy. Journal of Forestry Policy Analysis. Vol. 12(21) : 105-124.
- Praswati, A. N. (2017). Development of the Helix Model in Development of Helix Model to Increase Innovation. Proceeding of National Seminar on Management and Business Research 2017. ISBN : 978-602-361-067-9.
- Rangkuti, F. (2015). SWOT Analysis: Technique of Splitting a Business Case. PT Gramedia Pustaka Utama, Jakarta.
- Rangkuti, F. (2009). Creative Promotion Strategy and Case Analysis of Integrated Marketing Communication. PT. Gramedia Pustaka Utama, Jakarta.
- Rasiah, R., and Govindaraju, C. (2009). University-Industry R&D Collaboration in The Automotive, Biotechnology, and Electronics Firms in Malaysia. 7th Globelics Conferences. UNU-MERIT, Dakar.
- Reed, M.S., Graves, A., Dandy, N., Posthumus, H., Huback, K., Morris, J., &, Stringer, L.C. (2009). Who's in and why? A typology of stakeholder analysis methods for natural resources management. Journal of Environmental Management, 90: 1933-1949.
- Saaty, T.L. (2008). Decision Making with The Analytic Hierarchy Process. International Journal of Services Science. Vol 1(1) : 83-98 http://doi.org/10.1504/IJSSCI/2008.017590.
- Tolinggi, W.K., Gubali, H., Baruwadi, M., Murtisari, A. (2018). Potency Analysis for AgroScience Techno Park Area Development Plan in Gorontalo Province. *Int. J. Agr. Syst*, 6(1): 13-24.
- Tolinggi, W.K., Gubali, H., Baruwadi, M., Murtisari, A. (2018). Stakeholder Analysis Management of Agro Zone Pioneering Science Techno Park Province Gorontalo. *International Journal of Innovative Science and Research Technology*, 3 (10): 60-68.